

Rev. 8 Serie TPH IGBT



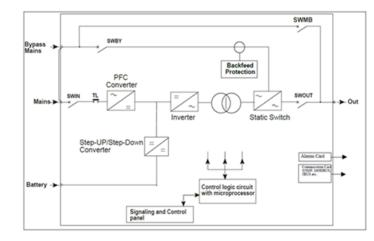


TPH IGBT series represents the generation of UPS in three-phase high-power transformer (VFI-SS-111) designed to protect a wide area of critical applications. For (Eco technology, performances selectable from the panel), LCD display for alarms, measurements and historical events, 2 serial interface, RS232 and dry contacts, the series TPH IGBT is the perfect solution for powering all the sensitive electronics and security devices such as electro, data centers and telecommunications, industrial processes and systems of centralized power as required by EN 50171. All UPS TPH IGBT series can mount the main systems of communication interface such as dry contact interface, second

RS232, RS485, USB, remote panel LCD, with SNMP software.

FEATURES

- Input power factor 0.99 at full load
- Output power factor 0.9
- Input current distortion THiD ≤ 3%
- High efficiency up to 98% OFFLINE mode
- Parallelable up till 8 units (as option)
- Parallel configurations with central static switch
- IGBT inverter with transfomer
- Filtered, stabilized and regulated sine wave supply
- Wide input voltage window and input frequency window, the battery usage is minimized
- Zero transfer time
- Superior overload capability
- Battery monitoring and temperature dependent charging function as option
- LCD display for measurements, alarms and power history
- Back feed protection
- Device to avoid a complete battery discharge
- Cold start from battery as option
- Emergency line transformer as option
- ON LINE OFF LINE working settable
- RS232 and standard dry contact, USB, RS485 and SNMP as option
- LCD remote panel as option
- Stabilizer function
- Static frequency converter function
- Emergency Power Off.





Rev. 8

Serie TPH IGBT

PRINCIPLES OF WORKING

The backup series is composed by: Rectifier, Inverter with transformer, Static Switch, manual by-pass and Battery.

The Rectifier-Inverter line normally feeds the users, and the Battery is kept charged by the Rectifier.

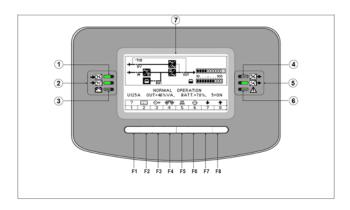
If a black out occurs, the Battery supplies power energy to users always through the Inverter. When the blackout is over, the Rectifier provides for Battery charge.

If a short circuit or an overload occurs to the users, the Static By-pass switches the load over the emergency line. When the fault is over, the Inverter feeds users.

CONTROL PANEL

The user friendly control panel si composed by three parts:

- Power Management LCD Display (PMD);
- LED indicators;
- Keys.



1. Emergency line LED Mains LED

5. Output LED 6. Alarm LED

2. Battery LED

7. LCD display

3. By-pass LED F1-8 keys

Power Management Display (PMD)

The LCD display simplifies the communication with the UPS and provides the necessary monitoring information about the UPS.

The menu driven LCD enables the access to the:

- Event log;
- Monitor the input and output U, I, f, P
- Battery runtime;
- Start up and shutdown of UPS;
- ON LINE OFF LINE modality settable
- Diagnosis (Service Mode)
- Adjustments and testing.

LED indicators

The mimic diagram serves to indicate the general status of the UPS. The LED indicators show the power flow status and in the event of mains failure or load transfer from inverter to by-pass and vice-versa. The corresponding LED indicators will change colors from green (normal) to red (warning).

Keys

The keys allow the user to operate the UPS to perform settings and adjustments, to start up and shut down the UPS, to monitor on the LCD display the voltages, currents, frequencies and other values.

INTERFACES

The TPH IGBT is provided with three standard interfaces:

- Serial RS232
- Service USB port
- Emergency Power OFF (EPO)

Serial RS232

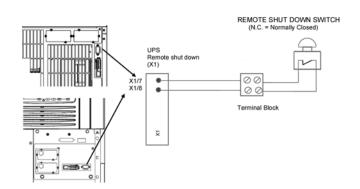
The smart port is an intelligent RS232 serial port that allows the UPS to a computer. The connector is a standard D-Type, 9 pin, female. The software optionally allows the computer to monitor the mains voltage and the UPS status continuously.

Serial RS485

The RS485 interface allows configuration of local networks at low cost and multipoint communications via ModBus / JBus.

Emergency Power Off

The Emergency Power Off facility must use a normally closed contact, which opens to operate the emergency stop sequence.



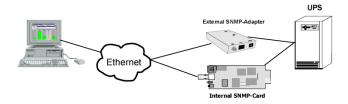


Serie TPH IGBT

The emergency stop port is located at the front of the UPS TPH IGBT module. In order to allow removal, maintenance or testing of any remote emergency stop facility without disturbing the normal operation of the UPS, it is recommended that a terminal block, with linking facilities, be installed between the UPS and the stop button.

- 1. Use a screened cable with 1 pair (section of wire 0.6mm2) and maximum length of 100m.
- 2. Connect the cable as shown in figure.

SNMP card for monitoring and integration in network management. The Simple Network Management Protocol (SNMP) is a worldwide-standardized communication-protocol. It is used to monitor any device in the network via simple control language.



Dry contact interface

Optional relay card to monitor the main status of the UPS.

N+X POWER SCALABLE PARALLEL REDUNDANCY

Rev. 8

The TPH KING UPS may be paralleled for power capacity or for redundancy up to 20 units to increase the power capacity or configuring a parallel redundant UPS system. The standard version is not provided with this feature which is optional and field upgradable.



INPUT AND OUTPUT







Rev. 8 Serie TPH IGBT

Model	TPH IGBT 100	TPH IGBT 120	TPH IGBT 160	TPH IGBT 200	TPH IGBT 250			
Rated power kVA/kW	100/90	120/108	160/144	200/180	250/225			
TNDUT								
INPUT Nominal voltage	380-400-415Vac 4 wires							
	+20%, -10% (100% load) +20%, -20% (85% load)							
Voltage tolerance	+20%, -30% (75% load) +20%, -40% (65% load)							
Input Power Factor	0.99							
Frequency tolerance	45 ÷ 65Hz							
Current distortion THDI	≤ 3% @ 75-100% load							
Inrush current	Absent							
OUTPUT								
Voltage	380 - 400 - 415V 3Ph+N							
Voltage tolerance	±1% static stability; ±3% dynamic stability							
Voltage distortion	<2% with linear load, <3% with no linear load (EN62040-3)							
Frequency Frequency stability	50Hz or 60Hz 0.01%							
Waveform	0.01% Sinusoidal							
Transfer time	0 ms.							
Power factor	3:1							
Overload at pf 0.8	125% for 10 minutes, 150% for 1 minute							
Type			VRLA					
Type Max current @ 80% load	40 A	48 A	60 A	80 A	100 A			
Nominal voltage	1071	10 /1	480Vdc	0071	100 /1			
EFFICIENCY								
ON LINE mode	Up to 94%							
OFF LINE mode	Up to 98%							
MISCELLANEOUS								
Relative humidity	90% without condensing							
Operating temperature	from 0°C to +40°C							
Noise level 1.5mt	65dBA	65dBA	68dBA	68dBA	68dBA			
Interfaces Colour	RS232, USB & EPO standard, dry contacts, SNMP, as option							
Dimensions w/o battery	Grey RAL7016 850x1000x1900							
Net weight w/o battery	730	785	865	1000	1095			
Protection degree			IP20					
STANDARDS								
Safety	EN 62040-1-1, EN 60950-1 EN 61000-6-4, EN62040-2, EN 61000-6-2, EN 61000-4-3/4/5							
EMC Performance	EN 61000-6-4, EN62040-2, EN 61000-6-2, EN 61000-4-3/4/3							
renormance	LIN UZU4U-3							





THREE PHASE UPS 60 ÷ 500kVA

Rev. 7 TPH KING Series

Model	TPH IGBT 300	TPH IGBT 400	TPH IGBT 500	TPH IGBT 600	TPH IGBT 800		
Rated power kVA/kW	300/270	400/360	500/450	600/540	800/800		
INPUT							
Nominal voltage	380-400-415Vac 4 wires						
Voltage tolerance	+20%, -10% (100% load) +20%, -20% (85% load) +20%, -30% (75% load) +20%, -40% (65% load)						
Input Power Factor	0.99						
Frequency tolerance	45 ÷ 65Hz						
Current distortion THDI	≤ 3% @ 75-100% load						
Inrush current	Absent						
OUTPUT							
Voltage	380 - 400 - 415V 3Ph+N						
Voltage tolerance	50Hz or 60Hz						
Voltage distortion	±1%						
Frequency	±5%						
Frequency stability Waveform	< 2% with linear load < 3% with no linear load (EN62040-3) Sinusoidal						
Transfer time	0 ms.						
Power factor	3:1						
Overload at pf 0.8	125% for 10 minutes, 150% for 1 minute						
BATTERY			\/DLA				
Type Max current @ 80% load	170 A	220 A	VRLA 280 A	340 A	435 A		
Nominal voltage	170 A	220 A	480Vdc	340 A	433 A		
Trommar voicage			100140				
EFFICIENCY							
ON LINE mode	Up to 94% 95%						
OFF LINE mode	Up to 98% 99%						
MISCELLANEOUS							
Relative humidity	90% without condensing						
Operating temperature	from 0°C to +40°C						
Noise level 1.5mt	72dBA	72dBA	72dBA	72dBA	72dBA		
Interfaces	RS232, USB & EPO standard, dry contacts, SNMP, RS485 as option						
Colour Dimensions w/o battery	Gray RAL7016 1500x1000x1900 2100x1000x1900 3200x1000x1900						
Net weight w/o battery	1550	1720	2500 2500	2700	3950		
Protection degree	1550	1/20	IP20	2700	3,30		
STANDARDS							
Safety	EN 62040-1-1, EN 60950-1						
EMC	EN 61000-6-4, EN62040-2, EN 61000-6-2, EN 61000-4-3/4/5						
Performance	EN 62040-3						

ELIT Srl reserves his right to do modifications to his products without notice.